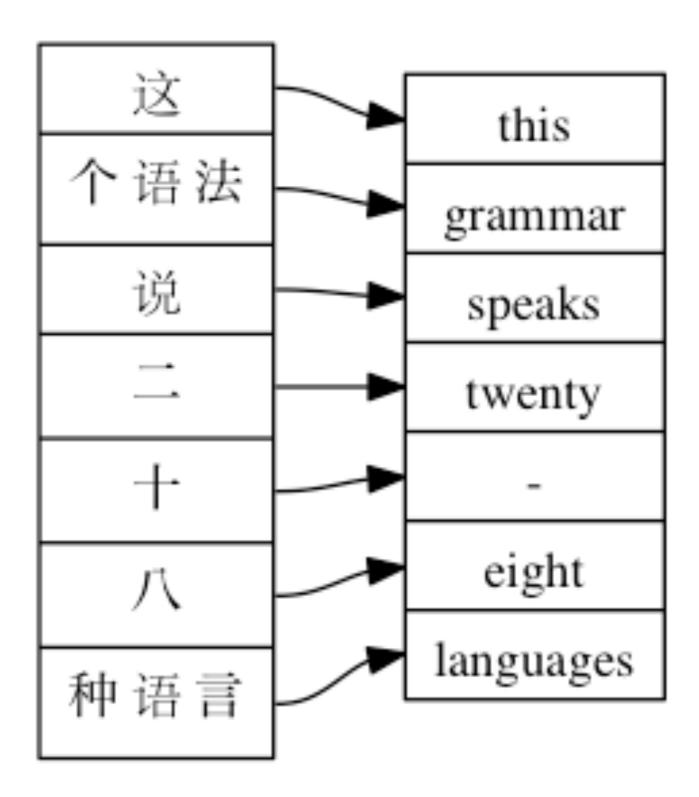
## Grammatical Framework Programming with Multilingual Grammars

With a Special Focus on Chinese



Sun Yat-Sen University, Guangzhou 23-27 September 2013

Aarne Ranta <a href="http://www.cse.chalmers.se/~aarne/">http://www.cse.chalmers.se/~aarne/</a>



# The goals of this course

- writing multilingual grammars
- using them for
  - translation
  - human-computer interaction
- running them
  - in web applications
  - on mobile phones (Android, iOS)

# A specific goal

- Improve the grammar for Chinese
  - **\*** Enable English-Chinese translation
  - \* Build language learning applications
- Currently 6,000 words in Chinese
  - \* Can we reach 20,000 words?

# Course assignment



- add 500 new Chinese words
- Or
- build a GF application

#### Schedule

Monday lecture 13-15 (19:00 - 21:35)

Tuesday lab 1-2 (8:00-9:40), lecture 7-8 (13:30 - 15:10)

Wednesday lab1-2 (8:00- 9:40)

Thursday lecture 1-2 (8:00-9:40), lab 13-15 (19:00 - 21:35)

Friday lab 10-11 (16:15 - 17:55)

## GF = Grammatical Framework

- a programming language for grammars
- so are YACC and Bison
  - but GF is also for natural languages
  - compiling natural language

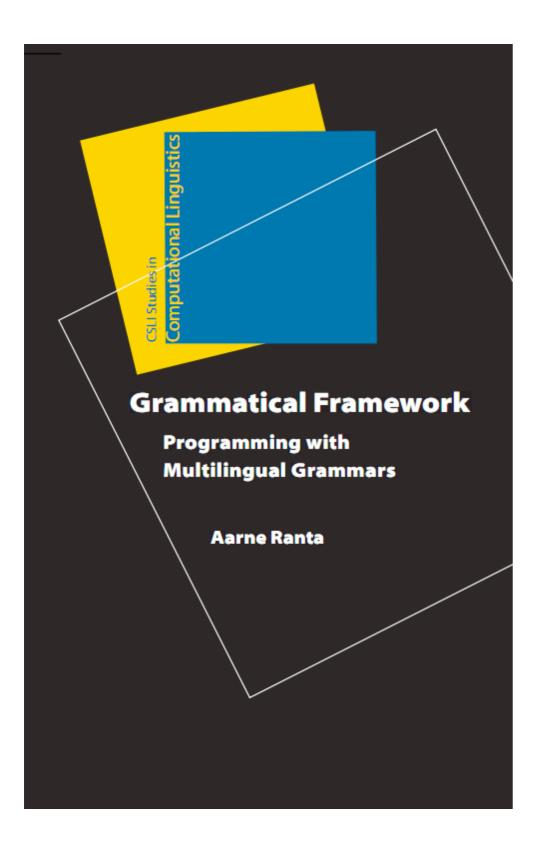
# Focus of GF

- Like compilers, unlike e.g. Google translate
  - precision
  - high quality
  - grammatical correctness
  - meaning preservation

# History of GF

- Started at Xerox Research in 1998
- now open-source, 100+ developers
- European projects: WebALT, MOLTO, Monnet
- Companies: Ontotext (Bulgaria), Be Informed (Holland), Lingsoft (Finland), Galois (USA)
- 100+ publications, 10+ PhD theses

# The GF Book



- CSLI, Stanford, 2011
- Soon available in Chinese translation by Prof. Yan Tian of Jiao Tong University, Shanghai

#### 语法框架

#### 为多种自然语言语法编程

Grammatical Framework Programming with Multilingual Grammars [瑞典] Aarne Ranta 著

#### 田艳译

#### 上海交通大学出版社

Shanghai Jiao Tong University Press Co., Limited 上海 ·SHANGHAI



语法框架是一种计算机编程语言, 专为编写自然语言的语法而设计, 它有 能力并行处理多种自然语言。本书全面介绍和展示了如何用语法框架编写 自然语言的语法, 以及如何在一些实用系统, 比如常用语系统, 口语对话 系统以及自然语言界面系统中加以应用。书中的例子和练习涉及多种自然 语言。读者可以从中知晓如何从计算语言学的视角看待自己的母语。

阅读本书不需要语言学的预备知识,因此,特别适合计算机科学家和程序 员。同样,语言学家也会对本书产生兴趣,因为本书从计算机程序语言的 视角启示了处理多种自然语言语法的新途径。

#### How to translate these?

I ate bread with butter

I ate bread with you

#### What I get from Google translate

I ate bread with butter.

#### 我吃面包, 黄油。

I ate bread with you.

我吃了面包与你同在。

#### What I get from GF

I ate bread with butter 我吃了和黄油一起的面包

*I ate bread with you* 我在和你一起吃了面包

#### Actually I could also get

I ate bread with butter 我在和黄油一起吃了面包

*I ate bread with you* 我吃了和你一起的面包

#### Structural ambiguity

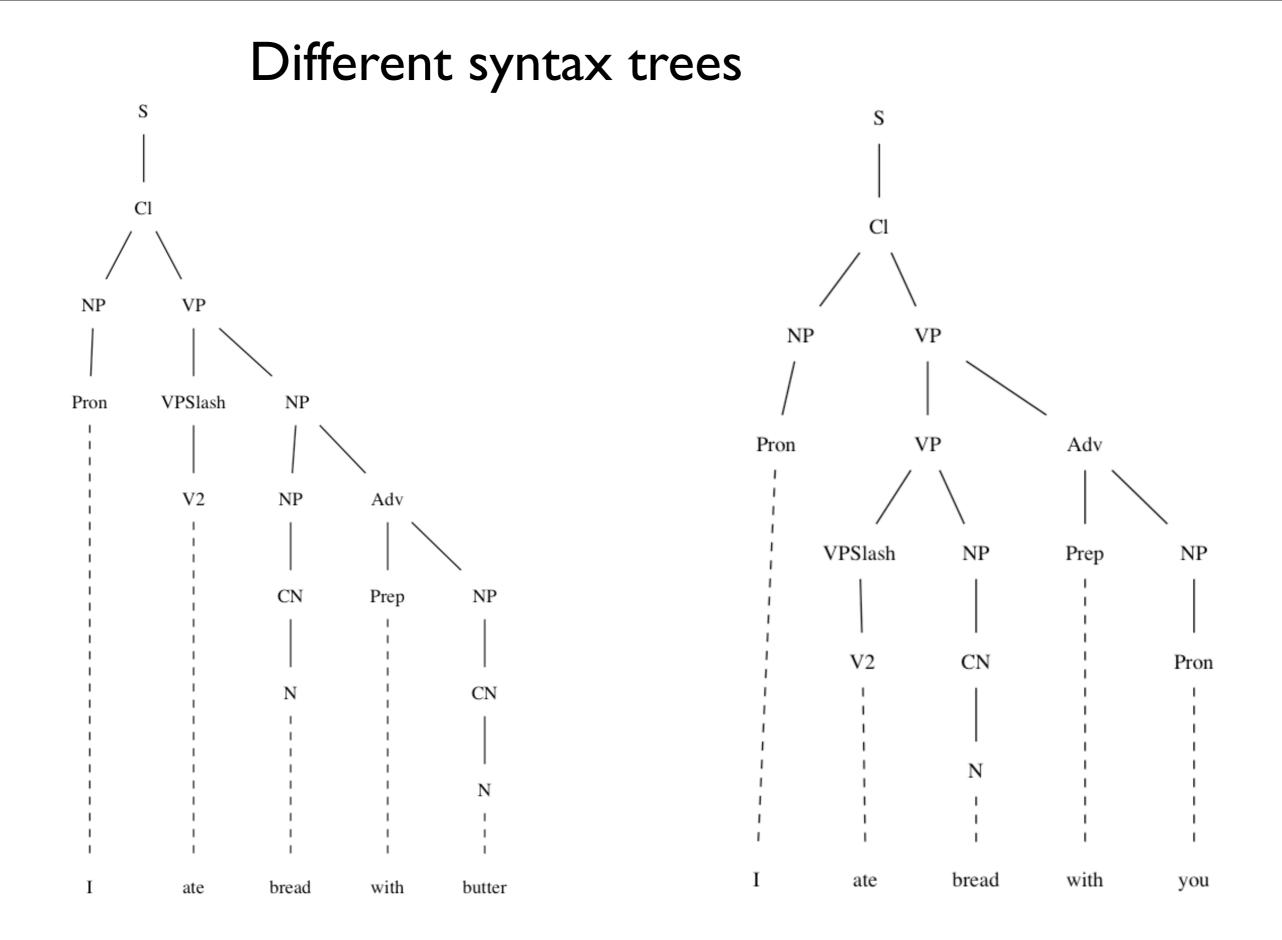
I ate (bread (with butter))

I ((ate bread) (with friends))

#### Familiar from mathematics

two plus three times four

$$2 + 3 * 4 = |4| // = 2 + (3 * 4)$$
  
 $(2 + 3) * 4 = 20$ 



## Order vs. structure

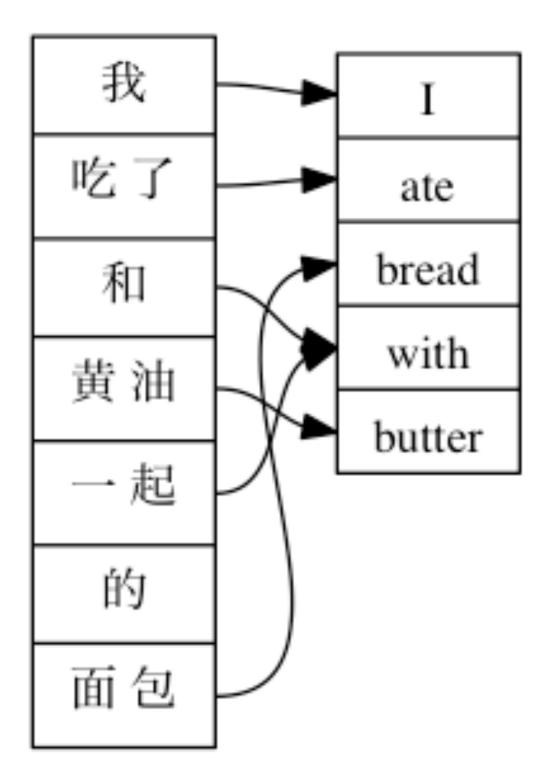
#### • English:

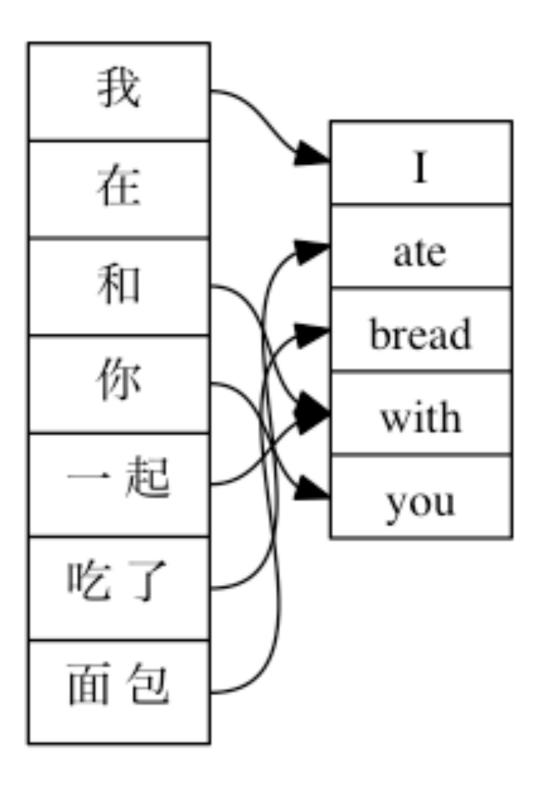
- Subject Verb (Object Adverb) -> Subject Verb Object Adverb
- Subject (Verb Object Adverb) -> Subject Verb Object Adverb

#### • Chinese:

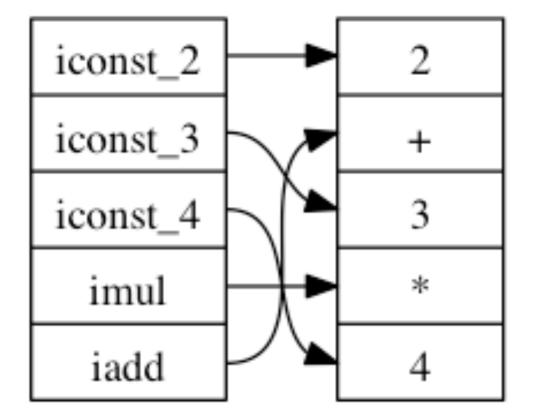
- Subject Verb (Object Adverb) -> Subject Verb Adverb Object
- Subject (Verb Object Adverb) -> Subject Adverb Verb Object

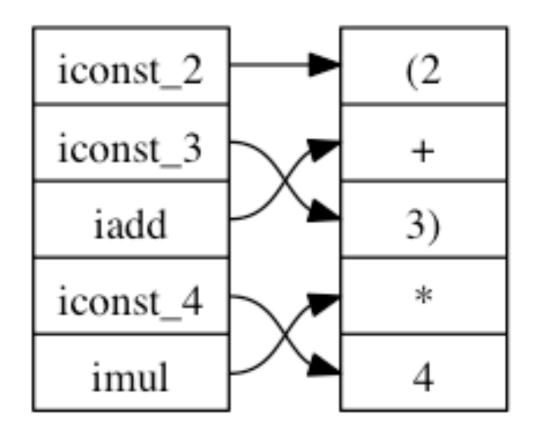
#### Word alignments





Compilers: aligning Java and JVM





#### The principle of compilers (and GF)

Translate via **abstract syntax** 

• shared, underlying **tree structure** 

#### Languages differ in **concrete syntax**

• conversion of trees into **strings** 

## An example of GF

Abstract syntax: tree construction function for multiplication expressions

fun EMul : Exp -> Exp -> Exp

Concrete syntax: linearization to Java

lin EMul x y = x + + + + y

Concrete syntax: linearization to JVM

lin EMul x y = x + + y + + "imul"

## Natural language in GF

#### **Categories**: types of expressions

- S sentence e.g. leat rice 我吃饭
- NP noun phrase e.g. 1 我
- VP verb phrase e.g. eat rice 吃饭
- V verb e.g. eat 吃

## Abstract syntax functions

Predication, complementation, and a couple of words:

fun

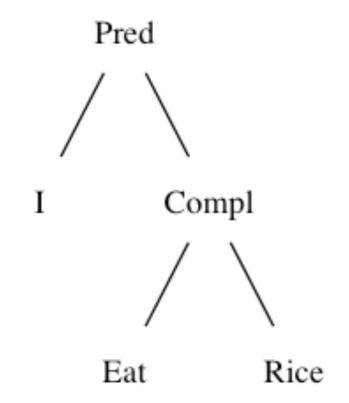
Pred	•	NP	->	VP	->	S
Compl	•	V	->	NP	->	VP
I	•	NP				
Eat	•	V				
Rice	•	NP				

## Building an abstract syntax tree

#### We apply functions Compl and Pred:

- Compl Eat Rice : VP
- Pred I (Compl Eat Rice): S

#### Graphical version of the syntax tree:



**Concrete syntax: linearization to English** lin

Pred np vp = np ++ vp Compl v2 np = v2 ++ np I = "I" Rice = "rice" Eat = "eat"

The symbol ++ means **concatenation**.

# Now we can linearize: Pred I (Compl Eat Rice) = "I" ++ ("eat" ++ "rice") = "I eat rice"

## Concrete syntax: linearization to Chinese lin Pred np vp = np ++ vpCompl v2 np = v2 ++ npⅡ = "我" Rice = "饭" Eat = "吃"

#### Now we can linearize:

Pred I (Compl Eat Rice)

= "我吃饭"

# Notice: spaces needed in English, should be removed in Chinese. We will return to this.

# Using GF grammars

We want to use grammars

- in the GF shell
- in a web application

To do so, we

- write the grammars in .gf files
- compile the grammars

#### Abstract syntax file: Basic.gf

```
abstract Basic = {
                                      -- module header
flags startcat = S ;
                                      -- setting start category
                                      -- categories
cat
  S ;
                                      -- separated by semicolons
  NP;
  VP;
  V ;
fun
                                      -- functions
  Pred : NP \rightarrow VP \rightarrow S;
  Compl : V \rightarrow NP \rightarrow VP ;
  I: NP;
  Rice : NP ;
                                      -- two dashes start a comment
  Eat : V ;
}
```

#### Concrete syntax file: BasicEng.gf

```
concrete BasicEng of Basic = { -- module header
lincat
                               -- linearization types of cat's
 S = Str;
 NP = Str ;
 VP = Str ;
 V = Str;
                               -- linearization rules of fun's
lin
 Pred np vp = np + vp;
 Compl v np = v ++ np ;
 I = "I";
 Rice = "rice" ;
 Eat = "eat" ;
}
```

#### Concrete syntax: BasicChi.gf

```
concrete BasicChi of Basic = {
flags coding = utf8 ;
                              -- set non-latin character encoding
lincat
                              -- the rest is exactly as in English...
 S = Str;
 NP = Str ;
 VP = Str ;
 V = Str;
lin
 Pred np vp = np + vp;
 Compl v np = v ++ np ;
 I = "我";
                             -- ... except the words
 Rice = "饭";
 Eat = "吃";
}
```

#### Using the GF shell

I. Go to GF Download page to install GF:

http://www.grammaticalframework.org/download

- 2. Install GF (Linux, Mac OS, Windows)
- 3. Open the GF shell in your OS shell:

gf

- 4. Import the files you want
  - import BasicChi.gf BasicEng.gf
- 5. Parse, linearize, generate, translate,...

## Example GF shell session

#### • Import grammars

> import BasicChi.gf BasicEng.gf
linking ... OK
Languages: BasicChi BasicEng

#### • Parse English string into tree

Basic> parse -lang=Eng "I eat rice"

Pred I (Compl Eat Rice)

- Linearize tree into Chinese
   Basic> linearize -lang=Chi Pred I (Compl Eat Rice)
   我吃饭
- Parse Chinese, linearize to English
   Basic> parse -lang=Chi "我吃饭" | linearize -lang=Eng
   I eat rice
- Generate random tree, linearize to both languages
   Basic> generate\_random | linearize
   饭吃我
   rice eats I

## About GF shell commands

- parse maps strings to trees
- linearize maps trees to strings
- -lang=XXX sets language (default: all)
- **pipe** | sends output to next command
  - translate: parse | linearize
- generate\_random builds random trees
  - **test**:generate\_random | linearize

## Testing a grammar

#### We already found an error in English:

Basic> generate\_random | linearize

饭吃我

rice eats I

#### This should be

rice eats me

#### We will return to this.

## Web applications

#### I. Compile to pgf = Portable Grammar Format

aarne\$ gf -make BasicChi.gf BasicEng.gf linking ... OK Writing Basic.pgf...

#### 2. Start GF in server mode

```
aarne$ gf -server
Document root = /Users/aarne/Library/Haskell/ghc-7.4.2/lib/gf-3.5/
share/www
```

Starting HTTP server, open http://localhost:41296/ in your web browser.

#### 3. Copy Basic.pgf to <document root>/grammars/

4. Open the link in Firefox - you get to GF Cloud

5. Select Minibar -> Grammar:Basic.pgf

#### There are many cloud services available for GF grammars



#### The Minibar is a "fridge magnet" based editor

000		Minib	ar
Minibar	+		
localhost:41296/m	ninibar/minibar.html		☆ マ C (8 - Goo
<b>Minibar online</b>			
Grammar: Basic.pgf		From: Chi + To:	All Chi Eng Clear Random
我饭			

## The easiest way to use GF

## Cloud service on GF server:

## http://cloud.grammaticalframework.org/

Select GF online editor for simple multilingual grammars to work in GF without installing anything!

localhost:41296/gfse/		☆ マ C S Google		
GF online editor for simple multilingual grammars				
Unnamed	View: column matrix row	Compile	Minibar Quiz X	
	Abstract			
abstract Unnamed =			Text mode	
cat				
fun				
Crable editing on touch device	es Usuar over items for histo and aditing antions			
Enable editing on touch devices. Hover over items for hints and editing options.				

# ★ At this point, we will do some cloud work on translating, generating, grammar testing, and language training.

## The power of GF

- shared abstract syntax
- different words
- different word orders
- translate A to B = parse A | linearize B
- works for any number of languages

## The problem with English

- Western languages have inflection: words have many forms
  - Chi 吃; Eng eat, eats, ate, eaten, eating
- Inflection is used in **agreement**: the form chosen depends on other words
  - Chi 我吃,他吃; Eng I <u>eat</u>, he <u>eats</u>
- How can we do this in GF?

## Parameters and tables

We linearized V (and VP) as strings:

lincat V = Str

We can change this to a **table**, a.k.a. a **finite function**:

lincat V = Number => Str

It depends on a **parameter**:

param Number = Sg | Pl

Now every verb has two forms:

lin Eat =

table {Sg => "eats"; Pl => "eat"}

## Records

The form of a verb is determined by the subject NP.

Therefore, an NP has an **inherent** number. It is stored in a **record**:

lincat NP = {s : Str ; n : Number}

lin  $I = \{s = "I"; n = Pl\}$ 

lin Rice =  $\{s = "rice"; n = Sg\}$ 

Sg = Singular, PI = Plural.

## Agreement

The inherent number of NP is passed to the VP, to select the proper form:

lin Pred np vp = np.s ++ vp ! np.n
Read this:

The string of the NP followed by the form of the VP selected for the number of the NP.

## The complete code

param

Number = Sg | Pl ;

lincat

S = Str ; NP = {s : Str ; n : Number} ; VP = Number => Str ; V = Number => Str ;

#### lin

```
Pred np vp = np.s ++ vp ! np.n ;
Compl v np = table {n => v ! n ++ np.s} ;
I = {s = "I" ; n = Pl} ;
Rice = {s = "rice" ; n = Sg} ;
Eat = table {Sg => "eats" ; Pl => "eat"} ;
```

## One problem solved

#### The form of the verb gets right now:

Pred Rice (Compl Eat I)

-> rice ++

(table {Sg => "eats" ; Pl => "eat"} ! Sg ++ "I")

-> "rice eats I"

#### But how to get rice eats me?

## Just another parameter

#### Noun phrase forms depend on **case**:

param Case = Nom | Acc

lincat NP = {s : <u>Case => Str</u>; n : Number}

lin I = {s = table {Nom => "I" ; Acc => "me"} ; n = Pl}

lin Rice = {s = table { => "rice"}; n = Sg}

#### Nom = Nominative, Acc = Accusative.

=> means "for all values of the parameter".

## Putting the case parameter in place

concrete BasicEng of Basic = {

param

Number = Sg | Pl ;

Case = Nom | Acc ;

lincat

S = Str ;
NP = {s : Case => Str ; n : Number} ;
VP = Number => Str ;
V = Number => Str ;

lin

Pred np vp =  $\underline{np.s}$  ! Nom ++ vp ! np.n ; Compl v np =  $\langle n \rangle$  => v ! n ++  $\underline{np.s}$  ! Acc ;

This is the final, correct version of BasicEng.gf.

}

## Adverbs

Adverbs: modifiers of verbs (and other expressions as well:

with butter, in the house, tomorrow

In Chinese, adverbs come **before** the modified expression.

In English, they come after.

Chinese also has to add some extra words.

## Adding adverbs to Basic

#### Abstract syntax

AdvVP : VP -> Adv -> VP AdvNP : NP -> Adv -> NP

#### Concrete syntax, English

AdvVP vp adv = table {n => vp ! n ++ adv}
AdvNP np adv =
{s = table {c => np.s ! c ++ adv} ; n = np.n}

#### Concrete syntax, Chinese

AdvVP vp adv = "在" ++ adv ++ vp AdvNP np adv = adv ++ "的" ++ np

## Forming adverbs

#### The most productive way: preposition + NP

- With : NP -> Adv
- Without : NP -> Adv

#### English:

With np = "with" ++ np.s ! Acc Without np = "without" ++ np.s ! Acc

#### Chinese:

With np = "和" ++ np ++ "一 起" Without np = "没 有" ++ np

#### NB. there are many other translations of with.

#### Trying out word order with adverbs

Basic> p -lang=Eng "I eat bread with butter" | l -treebank
1. Basic: Pred I (AdvVP (Compl Eat Bread) (With Butter))
BasicChi: 我在和黄油一起吃面包

BasicEng: I eat bread with butter

2. Basic: Pred I (Compl Eat (AdvNP Bread (With Butter))) BasicChi: 我吃和黄油一起的面包

BasicEng: I eat bread with butter

Basic> p -lang=Eng "I eat bread with you" | l -treebank 1. Basic: Pred I (AdvVP (Compl Eat Bread) (With You)) BasicChi: 我在和你一起吃面包 BasicEng: I eat bread with you

2. Basic: Pred I (Compl Eat (AdvNP Bread (With You))) BasicChi: 我吃和你一起的面包

BasicEng: I eat bread with you

## Ambiguity

- A string that parses to many trees is ambiguous
- This is one of the main problems of NLP (=Natural Language Processing)
- Example: translation from English to Chinese needs **disambiguation**.
  - **syntactic ambiguity**: whether the Adv modifies NP or VP
  - **lexical ambiguity**: many senses of with

## Addressing lexical ambiguity

# I. Define a separate abstract syntax function for each sense

With : NP -> Adv With company : NP -> Adv

# 2. Linearizations of each sense may or may not be different

Chinese: With np = "和" ++ np ++ "一 起"

With\_company np = "跟" ++ np

English: With\_company np = "with" ++ np

## 3. Try to pick the tree with the right sense

Basic> p -lang=Eng "I eat rice with you" | 1 -treebank

1. Basic: Pred I (AdvVP (Compl Eat Rice) (With You)) BasicChi: 我在和你一起吃饭

BasicEng: I eat rice with you

2. Basic: Pred I (AdvVP (Compl Eat Rice) (With\_company You)) BasicChi: 我在跟你吃饭

BasicEng: I eat rice with you

3. Basic: Pred I (Compl Eat (AdvNP Rice (With You))) BasicChi: 我吃和你一起的饭

BasicEng: I eat rice with you

4. Basic: Pred I (Compl Eat (AdvNP Rice (With\_company You))) BasicChi: 我吃跟你的饭

BasicEng: I eat rice with you

# Morphology

- the study of different forms of words
- in Western languages, a word can have thousands of forms
  - \* in English, at most 5; in Finnish, up to 10k
- we don't want to write all forms in the grammar, but define **functions** that produce them
- morphological function = **paradigm**

## English regular verb paradigm

resource English = {

param

VForm = Inf | Pres | Past | PastPart | PresPart ;

#### oper

```
reqV : Str -> VForm => Str = \walk -> table {
   Inf => walk ;
   Pres => walk + "s" ;
   Past | PastPart => walk + "ed" ;
   PresPart => walk + "ing"
   };
-- examples
 Walk = reqV "walk" ;
 Annoy = regV "annoy" ;
 Reject = regV "reject" ;
```

}

#### Almost regular verbs

Ending with s, sh, x, z,...:

kiss, kisses, kissed, kissed, kissing

Ending with e:

use, uses, <u>used</u>, <u>used</u>, <u>using</u>

Ending with y:

cry, cries, cried, crying

Except if preceded by a vowel:

play, plays, played, played, playing

Ending with vowel + consonant:

wrap, wraps, wrapped, wrapped, wrapping

## Smart paradigms

#### Functions with **regular expression pattern matching**:

```
smartV : Str -> VForm => Str = \s -> case s of {
 _ + ("s"|"sh"|"x") =>
    table VForm [s ; s+"es" ; s+"ed" ; s+"ed" ; s+"ing"] ;
 x + "e" =>
    table VForm [s ; s+"s" ; s+"d" ; s+"d" ; x+"ing"] ;
 _ + ("a"|"e"|"o"|"u") + "y"
   => reqV s ;
 x + "y" =>
    table VForm [s ; x+"ies" ; x+"ied" ; x+"ied" ; s+"ing"] ;
 _ =>
   regV s
 }
```

## What we have shown so far

- GF can define grammatical correctness
- GF can relate many languages via abstract syntax
- GF can be run in the shell, to develop and test grammars
- GF can be run on the web, to build endused applications

## What we have not shown yet

- GF supports big grammars
- GF supports disambiguation
- GF grammars can be written without knowing the target language
- GF grammars can be combined with statistics
- GF grammars can be run on mobile devices
- GF grammars support speech and dialogue applications

## Plan for tomorrow

Lab 8-9.40

- get everyone started with GF installation
- complete the Basic grammar with some useful things
- Lecture 13:30-15:10
  - introduce the GF Resource Grammar Library (RGL)
  - show how RGL helps language learning
  - show how to write big grammars, even without knowing the target language